

AMPA-B-40xx - AMPA-B-43xx

Product Overview

These Amplifiers are made for general purpose applications, covering frequency ranges up to 400 MHz. In association with a VCO driver or a DDS driver, they will provide the necessary RF power to drive an acousto-optic device up to 4, 10 or 15 W.

FEATURES

- Large Band
- Heatsink + fan / version with no heatsink
- RoHS

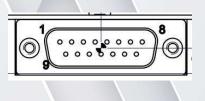


SPECIFICATIONS (T=25°C)

Parameter	AMPA-B-40	AMPA-B-43
Frequency range	50 MHz to 150 MHz	50 MHz to 150 MHz
Gain	≥ 42 dB	≥ 44 dB
Gain Flatness	≤ +/- 1.5 dB, nom +/- 0.5 dB	
Noise Figure	nom 7 dB	nom 7 dB
Output RF Power (@1dB compression)	@ P1dB 55°C Vcc = 24 V ≥ 40 dBm	@ P1dB 55°C Vcc = 24 V ≥ 42 dBm (60-140 MHz)
Input / Output Impedance	50 Ω	
Power Supply	24 +/- 0.5 VDC	
Max required Current	2.5A	
Class	A	
Input / Output Connector	SMA Female / DB 15 male/ EMI filter	
Size / Weight	129 X 61 X 55 mm³ /220 g (version with heatsink)	
Heat Exchange	Conduction through baseplate	
Operating Temperature	-10 to 50 °C (max Tcase 55°C)	
Storage Temperature	-40 to +70 °C Non condensing	

PIN CONNECTIONS

Pin 9, 11, 13, 15 Pin 2, 4, 7, 10, 12, 14 Pin 3 Pin 1, 5, 6, 8 : Vcc : GND : ON/OFF : NC



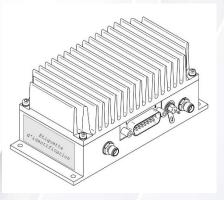
AA OPTO-ELECTRONIC 18, rue Nicolas Appert 91898 ORSAY FRANCE Tel: +33 (0)1 76 91 50 12 Fax: +33 (0)1 76 91 50 31 www.aaoptoelectronic.com AA Sa reserves the right to make changes to the products or information herein without notice. No liability is assumed as a result of their use or application.

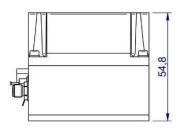


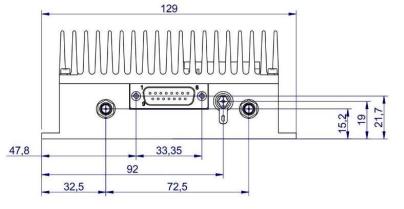
RF POWER AMPLIFIERS

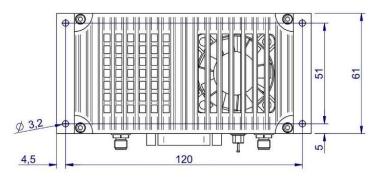
AMPA-B-40xx - AMPA-B-43xx

OUTLINE DRAWING, mm









AA OPTO-ELECTRONIC 18, rue Nicolas Appert 91898 ORSAY FRANCE Tel: +33 (0)176 9150 12 Fax: +33 (0)176 9150 31 www.aaoptoelectronic.com AA Sa reserves the right to make changes to the products or information herein without notice. No liability is assumed as a result of their use or application.